## Analysis of some purely random forests

Sylvain Arlot<sup>1,2</sup> (joint work with Robin Genuer<sup>3</sup>)

 $^{1}$ Université Paris-Sud  $\Rightarrow$  Paris-Saclay

<sup>2</sup>Inria Saclay, Celeste project-team

<sup>3</sup>ISPED, Université Bordeaux 2

Séminaire Palaisien December 2, 2019

References: arXiv:1407.3939 arXiv:1604.01515

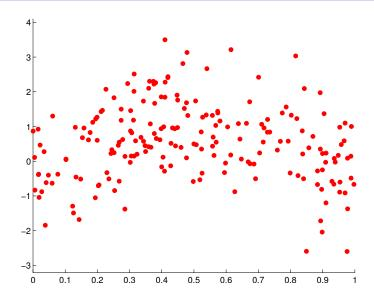
#### Outline

- Random forests
- 2 Purely random forests
- 3 Toy forests in one dimension
- 4 Hold-out random forests

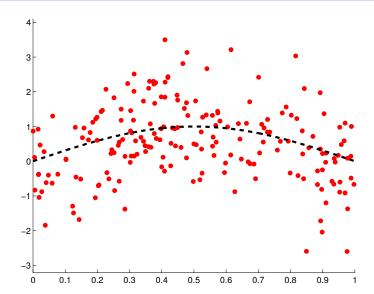
# Outline

- Random forests
- 2 Purely random forests
- Toy forests in one dimension
- 4 Hold-out random forests

## Regression: data $(X_1, Y_1), \ldots, (X_n, Y_n)$



## Goal: find the signal (denoising)



> • Data  $D_n: (X_1, Y_1), \dots, (X_n, Y_n) \in \mathbb{R}^d \times \mathbb{R}$  (i.i.d.  $\sim P$ )  $Y_i = s^*(X_i) + \varepsilon_i$

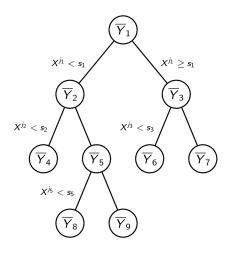
with  $s^*(X) = \mathbb{E}[Y \mid X]$  (regression function).

• Goal: learn f measurable function  $\mathcal{X} \to \mathbb{R}$  s.t. the quadratic risk

$$\mathbb{E}_{(X,Y)\sim P}\Big[\big(f(X)-s^{\star}(X)\big)^2\Big]$$

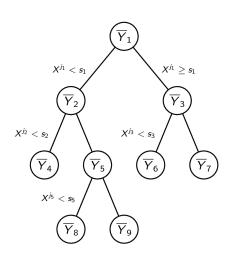
is minimal.

#### Regression tree (Breiman et al, 1984)



Tree: piecewise-constant predictor, obtained by partitioning recursively  $\mathbb{R}^d$ .

Restriction: splits parallel to the axes.



Tree: piecewise-constant predictor, obtained by partitioning recursively  $\mathbb{R}^d$ .

Restriction: splits parallel to the axes.

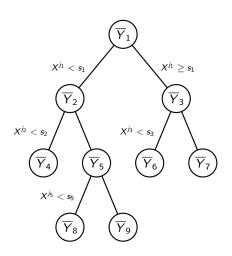
Choice of the partition U (tree structure)
Usually, at each step, one looks for the best split of the data into two groups (minimize sum of within-group variances) D<sub>n</sub>.

Random forests

0000000000

0000000000

## Regression tree (Breiman et al, 1984)



Tree: piecewise-constant predictor, obtained by partitioning recursively  $\mathbb{R}^d$ .

Restriction: splits parallel to the axes.

- Choice of the partition U
   (tree structure)
- ② For each  $\lambda \in \mathbb{U}$  (tree leaf), choice of the estimation  $\widehat{\beta}_{\lambda}$  of  $s^{\star}(x)$  when  $x \in \lambda$ . Here,  $\widehat{\beta}_{\lambda} = \overline{Y}_{\lambda}$  average of the  $(Y_i)_{X_i \in \lambda}$ .

## Random forest (Breiman, 2001)

#### Definition (Random forest (Breiman, 2001))

 $\left\{\widehat{s}_{\Theta_j}, 1\leqslant j\leqslant q\right\}$  collection of tree predictors,  $(\Theta_j)_{1\leqslant j\leqslant q}$  i.i.d. r.v. independent from  $D_n$ .

Random forest predictor  $\hat{s}$  obtained by aggregating the tree collection.

$$\widehat{s}(x) = \frac{1}{q} \sum_{i=1}^{q} \widehat{s}_{\Theta_i}(x)$$

- ensemble method (Dietterich, 1999, 2000)
- powerful statistical learning algorithm, for both classification and regression.

000000000

- Bootstrap (Efron, 1979): draw n i.i.d. r.v., uniform over  $\{(X_i, Y_i) / i = 1, ..., n\}$  (sampling with replacement)  $\Rightarrow$  resample  $D_n^b$
- Bootstrapping a tree:  $\widehat{s}_{\mathrm{tree}}^b = \widehat{s}_{\mathrm{tree}}(D_n^b)$
- Bagging: bootstrap (q independent resamples) then aggregation

$$\widehat{s}_{\text{bagging}}(x) = \frac{1}{q} \sum_{i=1}^{q} \widehat{s}_{\text{tree}}^{b,j}(x)$$

## Random Forest-Random Inputs (Breiman, 2001)

#### Definition (RI tree)

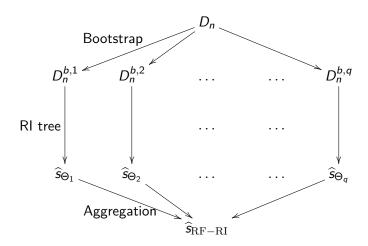
In a RI tree, at each node, mtry variables are randomly chosen. Then, the best cut direction is chosen only among the chosen variables.

#### Definition (Random forest RI)

A random forest RI (RF-RI) is obtained by aggregating RI trees built on independent bootstrap resamples.

 $RF-RI \Leftrightarrow bagging on RI trees$ 

## Random Forest-Random Inputs



#### Theoretical results on RF-RI

- Few theoretical results on Breiman's original RF-RI
- Most results:

Random forests

000000000

- focus on a specific part of the algorithm (resampling, split criterion),
- modify the algorithm (eg, subsampling instead of resampling)
- make strong assumptions on s\*
- References (see survey paper by Biau and Scornet, 2016):
   Mentch & Hooker (2014), Scornet, Biau & Vert (2015),
   Wager & Athey (2015), Genuer & Poggi (2019), ...

- Few theoretical results on Breiman's original RF-RI
- Most results:

000000000

- focus on a specific part of the algorithm (resampling, split criterion),
- modify the algorithm (eg, subsampling instead of resampling)
- make strong assumptions on s\*
- References (see survey paper by Biau and Scornet, 2016):
   Mentch & Hooker (2014), Scornet, Biau & Vert (2015),
   Wager & Athey (2015), Genuer & Poggi (2019), ...
- ⇒ Here, we consider simplified RF models, for which a precise analysis is possible: purely random forests

#### Outline

- Random forests
- 2 Purely random forests
- Toy forests in one dimension
- 4 Hold-out random forests

### Purely random forests

Random forests

#### Definition (Purely random tree)

$$\widehat{\mathfrak{s}}_{\mathbb{U}}(x) = \sum_{\lambda \in \mathbb{U}} \overline{Y_{\lambda}}(D_n) \mathbb{1}_{x \in \lambda}$$

where  $\overline{Y_{\lambda}}(D_n)$  is the average of  $(Y_i)_{X_i \in \lambda, (X_i, Y_i) \in D_n}$  and the partition  $\mathbb{U}$  is independent from  $D_n$ .

#### Definition (Purely random forest)

$$\widehat{s}(x) = \frac{1}{q} \sum_{j=1}^{q} \widehat{s}_{\mathbb{U}^j}(x)$$

with  $\mathbb{U}^1, \ldots, \mathbb{U}^q$  i.i.d., independent from  $D_n$ .

#### Definition (Purely random forest)

$$\widehat{s}(x) = \frac{1}{q} \sum_{j=1}^{q} \widehat{s}_{\mathbb{U}^{j}}(x) = \frac{1}{q} \sum_{j=1}^{q} \sum_{\lambda \in \mathbb{U}^{j}} \overline{Y_{\lambda}}(D_{n}) \mathbb{1}_{x \in \lambda}$$

with  $\mathbb{U}^1,\ldots,\mathbb{U}^q$  i.i.d., independent from  $D_n$ .

Example ("hold-out RF" model): use some extra data  $D'_n$  for building the trees:  $\mathbb{U}^j = \mathbb{U}_{\mathrm{RI}}(D_n^{\prime\star j})$  (can be done by splitting the sample into two subsamples  $D_n$  and  $D'_n$ ).

#### Definition (Purely random forest)

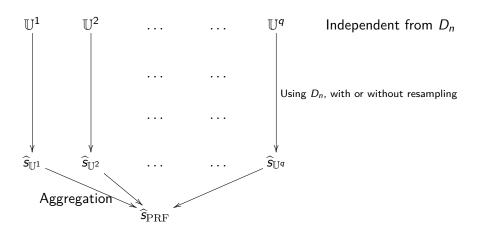
$$\widehat{s}(x) = \frac{1}{q} \sum_{j=1}^{q} \widehat{s}_{\mathbb{U}^{j}}(x) = \frac{1}{q} \sum_{j=1}^{q} \sum_{\lambda \in \mathbb{U}^{j}} \overline{Y_{\lambda}}(D_{n}) \mathbb{1}_{x \in \lambda}$$

with  $\mathbb{U}^1,\ldots,\mathbb{U}^q$  i.i.d., independent from  $D_n$ .

Example ("hold-out RF" model): use some extra data  $D'_n$  for building the trees:  $\mathbb{U}^j = \mathbb{U}_{\mathrm{RI}}(D_n^{\prime\star j})$  (can be done by splitting the sample into two subsamples  $D_n$  and  $D'_n$ ).

 $\underline{\wedge}$  From now on,  $D_n$  is the sample used for computing  $(\overline{Y_{\lambda}}(D_n))_{\lambda \in \mathbb{U}}$ , and we assume its size is n.

## Purely random forests



## Purely random forests: theory

- Consistency: Biau, Devroye & Lugosi (2008), Scornet (2014)
- Rates of convergence: Breiman (2004), Biau (2012)
- Some adaptivity to dimension reduction (sparse framework):
   Biau (2012)
- Forests decrease the estimation error (Biau, 2012; Genuer, 2012)
- ⇒ What about approximation error? Almost the same for a forest and a tree?
  - (see also Mourtada, Gaiffas & Scornet, 2017 & 2019)

## Risk of a single tree (regressogram)

Given the partition  $\mathbb{U}$ , regressogram estimator

$$\widehat{s}_{\mathbb{U}}(x) := \sum_{\lambda \in \mathbb{U}} \overline{Y_{\lambda}} \mathbb{1}_{x \in \lambda}$$

where  $\overline{Y_{\lambda}}$  is the average of  $(Y_i)_{X_i \in \lambda}$ .

$$\widehat{s}_{\mathbb{U}} \in \operatorname*{argmin}_{f \in S_{\mathbb{U}}} \left\{ \frac{1}{n} \sum_{i=1}^{n} (Y_i - f(X_i))^2 \right\}$$

where  $S_{\mathbb{U}}$  is the vector space of functions which are constant over each  $\lambda \in \mathbb{U}$ .

Define:

$$\tilde{\mathbf{s}}_{\mathbb{U}}(\mathbf{x}) := \sum_{\lambda \in \mathbb{U}} \beta_{\lambda} \mathbb{1}_{\mathbf{x} \in \lambda} \quad \text{ where } \beta_{\lambda} := \mathbb{E}[\mathbf{s}^{\star}(X) \, | \, X \in \lambda] \ .$$

$$\Rightarrow \tilde{s}_{\mathbb{U}} \in \operatorname{argmin}_{f \in S_{\mathbb{U}}} \mathbb{E} \big[ \big( f(X) - s^{\star}(X) \big)^2 \big] \text{ and } \tilde{s}_{\mathbb{U}}(x) = \mathbb{E} \big[ \widehat{s}_{\mathbb{U}}(x) \, | \, \mathbb{U} \big]_{17/37}$$

$$\begin{split} & \mathbb{E} \Big[ \big( \widehat{s}_{\mathbb{U}}(X) - s^{\star}(X) \big)^{2} \Big] \\ &= \mathbb{E} \Big[ \big( \widetilde{s}_{\mathbb{U}}(X) - s^{\star}(X) \big)^{2} \Big] + \mathbb{E} \Big[ \big( \widehat{s}_{\mathbb{U}}(X) - \widetilde{s}_{\mathbb{U}}(X) \big)^{2} \Big] \\ &= \text{Approximation error} + \text{Estimation error} \end{split}$$

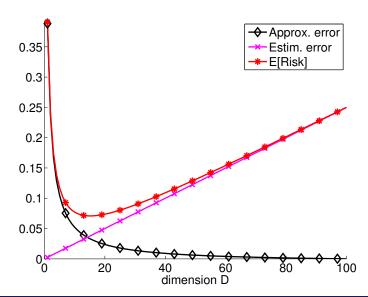
If  $s^\star$  is smooth,  $X \sim \mathcal{U}([0,1])$  and  $\mathbb U$  regular partition into D pieces, then

$$\mathbb{E}\Big[\big(\widetilde{s}_{\mathbb{U}}(X)-s^{\star}(X)\big)^2\Big] \propto \frac{1}{D^2}$$

If  $var(Y | X) = \sigma^2$  does not depend on X, then

$$\mathbb{E}\Big[\big(\widehat{s}_{\mathbb{U}}(X) - \widetilde{s}_{\mathbb{U}}(X)\big)^2\Big] \approx \frac{\sigma^2 D}{n}$$

## Approximation and estimation errors



## Risk decomposition: purely random forest

$$(\mathbb{U}^j)_{1\leqslant j\leqslant q}$$
 finite partitions, i.i.d.  $\sim \mathcal{U}$ 

Estimator (forest): 
$$\widehat{s}_{\mathbb{U}^{1\cdots q}}(x) := \frac{1}{q} \sum_{i=1}^{q} \widehat{s}_{\mathbb{U}^{j}}(x)$$

$$\mathsf{Ideal\ forest:}\qquad \widetilde{\mathtt{S}}_{\mathbb{U}^{1\cdots q}}(x) := \frac{1}{q} \sum_{i=1}^q \widetilde{\mathtt{S}}_{\mathbb{U}^i}(x) = \mathbb{E}\big[\widehat{\mathtt{S}}_{\mathbb{U}^{1\cdots q}}(x) \,|\, \mathbb{U}^{1\cdots q}\big]$$

#### Quadratic risk decomposition (given X = x)

$$\mathbb{E}\Big[\big(\widehat{s}_{\mathbb{U}^{1\cdots q}}(x) - s^{\star}(x)\big)^{2}\Big] = \mathbb{E}\Big[\big(\widetilde{s}_{\mathbb{U}^{1\cdots q}}(x) - s^{\star}(x)\big)^{2}\Big] + \mathbb{E}\Big[\big(\widehat{s}_{\mathbb{U}^{1\cdots q}}(x) - \widetilde{s}_{\mathbb{U}^{1\cdots q}}(x)\big)^{2}\Big] + \delta_{\mathbb{U}^{1\cdots q}}(x)$$

Approximation error:  $\mathcal{B}_{\mathcal{U},q}(x) := \mathbb{E}\Big[ \left( \tilde{\mathbf{s}}_{\mathbb{U}^{1\cdots q}}(x) - \mathbf{s}^{\star}(x) \right)^2 \Big]$ 

$$\mathcal{B}_{\mathcal{U},q}(x) = \mathcal{B}_{\mathcal{U},\infty}(x) + rac{\mathcal{V}_{\mathcal{U}}(x)}{q}$$
 where  $\mathcal{B}_{\mathcal{U},\infty}(x) := \left(\mathbb{E}[\widetilde{s}_{\mathbb{U}}(x)] - s^{\star}(x)\right)^2$  and  $\mathcal{V}_{\mathcal{U}}(x) := \mathsf{var}(\widetilde{s}_{\mathbb{U}}(x))$ 

 $\mathcal{B}_{\mathcal{U},\infty}(x)$  is the approx. error of the infinite forest:  $\tilde{s}_{\mathbb{U},\infty}(x):=\mathbb{E}[\tilde{s}_{\mathbb{U}}(x)]$ 

to be compared with the approximation error of a single tree

$$\mathcal{B}_{\mathcal{U},1}(x) = \mathcal{B}_{\mathcal{U},\infty}(x) + \mathcal{V}_{\mathcal{U}}(x)$$

#### Outline

- Random forests
- 2 Purely random forests
- 3 Toy forests in one dimension
- 4 Hold-out random forests

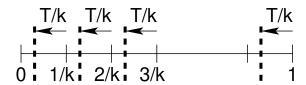
Assume:  $\mathcal{X} = [0,1)$  and X uniform over [0,1)

 $\mathbb{U} \sim \mathcal{U}_{k}^{\text{toy}}$  defined by:

Random forests

$$\mathbb{U} = \left\{ \left[ 0, \frac{1-T}{k} \right), \left[ \frac{1-T}{k}, \frac{2-T}{k} \right), \dots, \left[ \frac{k-T}{k}, 1 \right) \right\}$$

where T has uniform distribution over [0,1].



### Interpretation of the ideal infinite forest

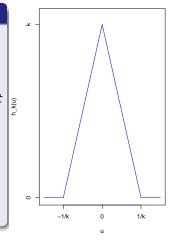
#### Proposition (A. & Genuer, 2014)

For any  $x \in \left| \frac{1}{k}, 1 - \frac{1}{k} \right|$ , the ideal infinite forest at x satisfies:

$$ilde{s}_{\mathbb{U},\infty}(x) = (s^\star * h_k)(x) = \int_0^1 s^\star(t) h_k(x-t) dt \Big|_{\mathbb{F}_q^1}$$

where

$$h_k(u) = \begin{cases} k(1 - ku) & \text{if } 0 \leqslant u \leqslant \frac{1}{k} \\ k(1 + ku) & \text{if } -\frac{1}{k} \leqslant u \leqslant 0 \\ 0 & \text{if } |u| \geqslant \frac{1}{k} \end{cases}$$



## Analysis of the approximation error

#### (H2) $s^*$ twice differentiable over (0,1) and $s^{*''}$ bounded

Taylor-Lagrange formula: for every  $t \in (0,1)$ , some  $c_{t,x} \in (0,1)$  exists such that

$$s^*(t) - s^*(x) = s^{*\prime}(x)(t-x) + \frac{1}{2}s^{*\prime\prime}(c_{t,x})(t-x)^2$$

Therefore,

$$\tilde{s}_{\mathbb{U}}(x) - s^{*}(x) = k \int_{x + \frac{V_{x} - 1}{k}}^{x + \frac{V_{x}}{k}} (s^{*}(t) - s^{*}(x)) dt 
= k s^{*}(x) \int_{x + \frac{V_{x} - 1}{k}}^{x + \frac{V_{x}}{k}} (t - x) dt + R_{1}(x) 
= \frac{s^{*}(x)}{k} \left( V_{x} - \frac{1}{2} \right) + R_{1}(x)$$

where 
$$R_1(x) = \frac{k}{2} \int_{x+\frac{V_{x-1}}{L}}^{x+\frac{V_{x}}{L}} s^{\star\prime\prime}(c_{t,x}) (t-x)^2 dt$$

$$\left(\mathbb{E}_{\mathbb{U}}[\tilde{s}_{\mathbb{U}}(x) - s^{\star}(x)]\right)^{2} \leqslant \frac{\square}{k^{4}} \qquad \mathcal{V}_{\mathcal{U}}(x) \underset{k \to +\infty}{\sim} \frac{\square}{k^{2}}$$

#### Proposition (A. & Genuer, 2014)

Assuming (H2), for every 
$$x \in \left[\frac{1}{k}, 1 - \frac{1}{k}\right]$$
,

$$\mathcal{B}_{\mathcal{U}_{k}^{\text{toy}},1}(x) \underset{k \to +\infty}{\sim} \frac{\square}{k^{2}} \qquad \mathcal{B}_{\mathcal{U}_{k}^{\text{toy}},\infty}(x) \leqslant \frac{\square}{k^{4}}$$

$$\int_{\frac{1}{k}}^{1-\frac{1}{k}} \mathcal{B}_{\mathcal{U}_{k}^{\text{toy}},1}(x) \, \mathrm{d}x \underset{k \to +\infty}{\sim} \frac{\square}{k^{2}} \qquad \int_{\frac{1}{k}}^{1-\frac{1}{k}} \mathcal{B}_{\mathcal{U}_{k}^{\text{toy}},\infty}(x) \, \mathrm{d}x \leqslant \frac{\square}{k^{4}}$$

Rate  $k^{-4}$  is tight assuming:

(H3)  $s^*$  three times differentiable over (0,1) and  $s^{*'''}$  bounded 26/37

#### Estimation error

General fact (Jensen's inequality):

$$\mathbb{E}\Big[\big(\widehat{\mathfrak{s}}_{\mathbb{U},\,\infty}(X)-\widetilde{\mathfrak{s}}_{\mathbb{U},\,\infty}(X)\big)^2\Big]\leqslant \mathbb{E}\Big[\big(\widehat{\mathfrak{s}}_{\mathbb{U}}(X)-\widetilde{\mathfrak{s}}_{\mathbb{U}}(X)\big)^2\Big]$$

General fact (Jensen's inequality):

$$\mathbb{E}\Big[\big(\widehat{\mathsf{s}}_{\mathbb{U},\,\infty}(X)-\widetilde{\mathsf{s}}_{\mathbb{U},\,\infty}(X)\big)^2\Big]\leqslant \mathbb{E}\Big[\big(\widehat{\mathsf{s}}_{\mathbb{U}}(X)-\widetilde{\mathsf{s}}_{\mathbb{U}}(X)\big)^2\Big]$$

For the toy forest, without any resampling for computing labels and assuming that  $var(Y|X) = \sigma^2$ :

$$\mathbb{E}\left[\left(\widehat{s}_{\mathbb{U}}(X) - \widetilde{s}_{\mathbb{U}}(X)\right)^{2}\right] \approx \frac{\sigma^{2}k}{n}$$

$$\mathbb{E}\left[\left(\widehat{s}_{\mathbb{U},\infty}(X) - \widetilde{s}_{\mathbb{U},\infty}(X)\right)^{2}\right] \approx \frac{2}{3}\frac{\sigma^{2}k}{n}$$

(A. & Genuer, 2016)

## Summary: risk analysis

Random forests

where 
$$c_1(s^*,x) = \frac{s^{*\prime}(x)^2}{12}$$
 and  $c_2(s^*,x) = \frac{s^{*\prime\prime}(x)^2}{144}$ .

#### Assumptions:

- $x \in (0,1)$  far from boundary
- (H3)  $s^*$  three times differentiable over (0, 1) and  $s^{*'''}$  bounded
- X uniform over [0, 1]
- $var(Y|X) = \sigma^2$
- no resampling for computing labels

## Rates of convergence

Corollary: risk convergence rates (far from boundaries, with  $k = k_n^*$  optimal):

Tree risk 
$$\geqslant \square n^{-2/3}$$
Infinite forest risk  $\leqslant \square n^{-4/5} \Rightarrow \min_{n \neq 0} \min_{n \neq 0} \mathcal{C}^2$ 

#### Remarks:

- $q \geqslant \Box (k_n^{\star})^2$  is sufficient to get an "infinite" forest
- with subsampling a out of n for computing labels: estimation error of a single tree  $\frac{\sigma^2 k}{a}$  instead of  $\frac{\sigma^2 k}{n}$ ; no change for infinite forest

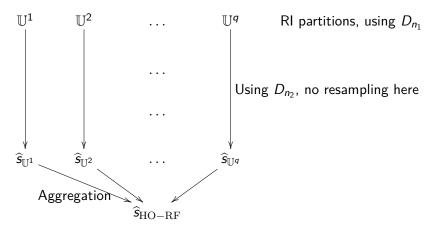
#### Outline

- Random forests
- 2 Purely random forests
- 3 Toy forests in one dimension
- 4 Hold-out random forests

## Definition (Biau, 2012)

Random forests

Split  $D_n$  into  $D_{n_1}$  and  $D_{n_2}$ 



⇒ purely random forest

## Numerical experiments: framework

Data generation:

Random forests

$$X_i \sim \mathcal{U}([0,1]^d)$$
  $Y_i = s^*(X_i) + \varepsilon_i$   
 $\varepsilon_i \sim \mathcal{N}(0,\sigma^2)$   $\sigma^2 = 1/16$ 

$$s^{\star}: \mathbf{x} \in [0,1]^d \mapsto \frac{1}{10} \times \left[ 10 \sin(\pi x_1 x_2) + 20(x_3 - 0.5)^2 + 10x_4 + 5x_5 \right].$$

- Data split:  $n_1 = 1280$   $n_2 = 25600$
- Forests definition:

nodesize = 1  

$$k \in \{2^5, 2^6, 2^7, 2^8\}$$
  
"Large" forests are made of

"Large" forests are made of q = k trees.

Compute integrated approximation/estimation errors

## Numerical experiments: results (d = 5)

	Single tree	Large forest
No bootstrap $mtry = d$	$\frac{0.13}{k^{0.17}} + \frac{1.04\sigma^2 k}{n_2}$	$\frac{0.13}{k^{0.17}} + \frac{1.04\sigma^2k}{n_2}$
$\begin{array}{c} Bootstrap \\ mtry = d \end{array}$	$\frac{0.14}{k^{0.17}} + \frac{1.06\sigma^2 k}{n_2}$	$\frac{0.15}{k^{0.29}} + \frac{0.08\sigma^2 k}{n_2}$
No bootstrap $mtry = \lfloor d/3 \rfloor$	$\frac{0.23}{k^{0.19}} + \frac{1.01\sigma^2 k}{n_2}$	$\frac{0.06}{k^{0.31}} + \frac{0.06\sigma^2k}{n_2}$
Bootstrap $mtry = \lfloor d/3 \rfloor$	$\frac{0.25}{k^{0.20}} + \frac{1.02\sigma^2 k}{n_2}$	$\frac{0.06}{k^{0.34}} + \frac{0.05\sigma^2k}{n_2}$

$$\frac{2}{d+2} \approx 0.286 \qquad \qquad \frac{4}{d+4} \approx 0.444$$

	Single tree	Large forest
No bootstrap $mtry = d$	$\frac{0.11}{k^{0.12}} + \frac{1.03\sigma^2 k}{n_2}$	$\frac{0.11}{k^{0.12}} + \frac{1.03\sigma^2k}{n_2}$
$\frac{Bootstrap}{mtry = d}$	$\frac{0.11}{k^{0.11}} + \frac{1.05\sigma^2k}{n_2}$	$\frac{0.10}{k^{0.19}} + \frac{0.04\sigma^2k}{n_2}$
No bootstrap $mtry = \lfloor d/3 \rfloor$	$\frac{0.21}{k^{0.18}} + \frac{1.08\sigma^2 k}{n_2}$	$\frac{0.08}{k^{0.25}} + \frac{0.04\sigma^2 k}{n_2}$
Bootstrap $mtry = \lfloor d/3 \rfloor$	$\frac{0.20}{k^{0.16}} + \frac{1.05\sigma^2 k}{n_2}$	$\frac{0.07}{k^{0.26}} + \frac{0.03\sigma^2 k}{n_2}$

$$\frac{2}{d+2} \approx 0.167 \qquad \qquad \frac{4}{d+4} \approx 0.286$$

#### Conclusion

- Forests improve the order of magnitude of the approximation error, compared to a single tree
- Estimation error seems to change only by a constant factor (at least for toy forests);
   not contradictory with literature: here, we fix k; different picture if nodesize is fixed (+subsampling)
- Randomization: randomization of labels seems to have no impact; strong impact of randomization of partitions (hold-out RF: both bootstrap and mtry)

### Approximation error: generalization

• General result on the approximation error under (H2)/(H3): e.g., roughly, if x is centered in its cell (on average over  $\mathbb{U}$ ),

tree approx. error  $\propto \mathcal{M}_2$  infinite forest approx. error  $\propto \mathcal{M}_2^2$ 

where  $\mathcal{M}_2 \approx$  average square distance from x to the boundary of its cell ( $\propto k^{-2}$  for toy forests)

## Approximation error: generalization

- General result on the approximation error under (H2)/(H3): e.g., roughly, if x is centered in its cell (on average over  $\mathbb{U}$ ), tree approx. error  $\propto \mathcal{M}_2$  infinite forest approx. error  $\propto \mathcal{M}_2^2$ 
  - where  $\mathcal{M}_2 \approx$  average square distance from x to the boundary of its cell ( $\propto k^{-2}$  for toy forests)
- toy forests in dimension d: approximation error  $\propto k^{-2/d}$  vs.  $k^{-4/d}$  (infinite forest reaches minimax  $C^2$  rates)
- purely uniformly random forests in dimension 1 (split a random cell, chosen with probability equal to its volume):  $\approx$  toy
- balanced purely random forests (full binary tree, uniform splits) in dimension d:  $k^{-\alpha}$  (tree) vs.  $k^{-2\alpha}$  (forest) where  $\alpha = -\log_2(1 - \frac{1}{2d}) \Rightarrow \text{not minimax rates!}$
- Mondrian forests (Mourtada, Gaïffas & Scornet 2017 & 2019)

## Open problems / future work

- Theory on approximation error of hold-out RF?
   ⇒ understand the typical shape of the cell that contains x, for a RI tree
   (x centered on average? square distance to boundary?)
- Theory on estimation error of other models (beyond toy and PURF)?
   of hold-out RF?
- Extensive numerical experiments? (other functions  $s^*$ , ...)